The Special Pharmaceutical Benefits Program (SPBP) Data Update

SPBP ADVISORY COUNCIL APRIL 26, 2018



SPBP Enrollment Data

Apr. 1, 2017 – Mar. 31, 2018

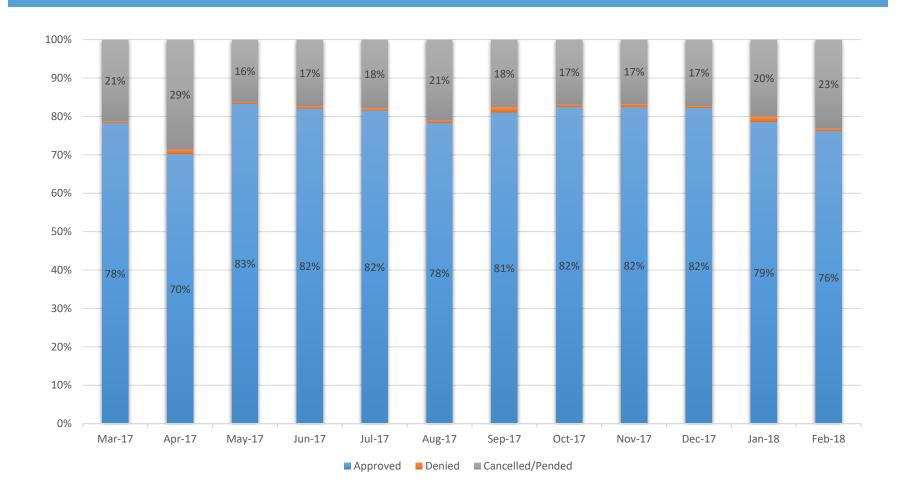
Total enrolled: 8207

Total clients served: 7446

Clients with case managers: 5959
 72.6% of enrollees
 80% of clients served

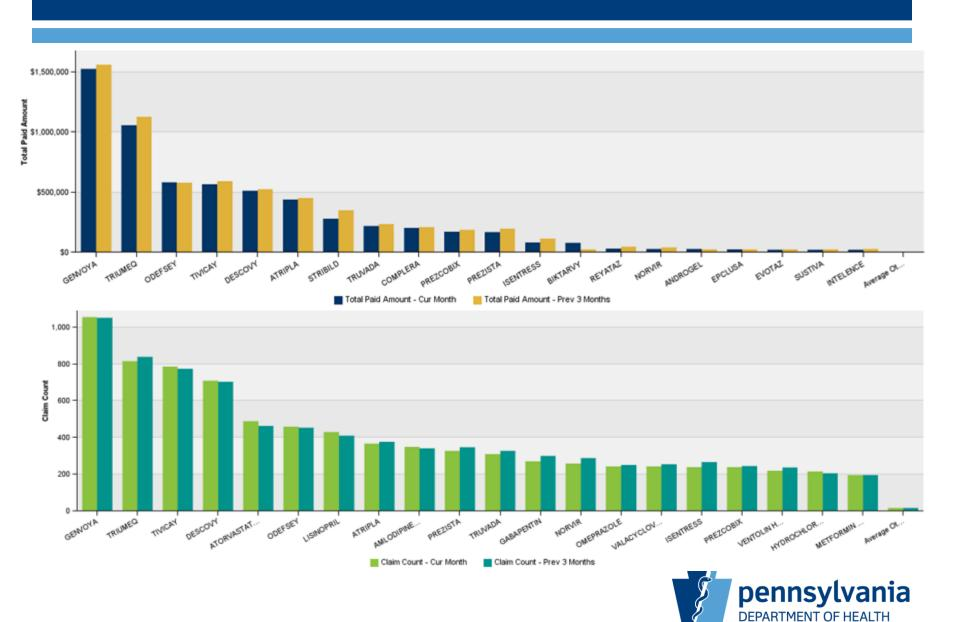


Enrollment Snapshot

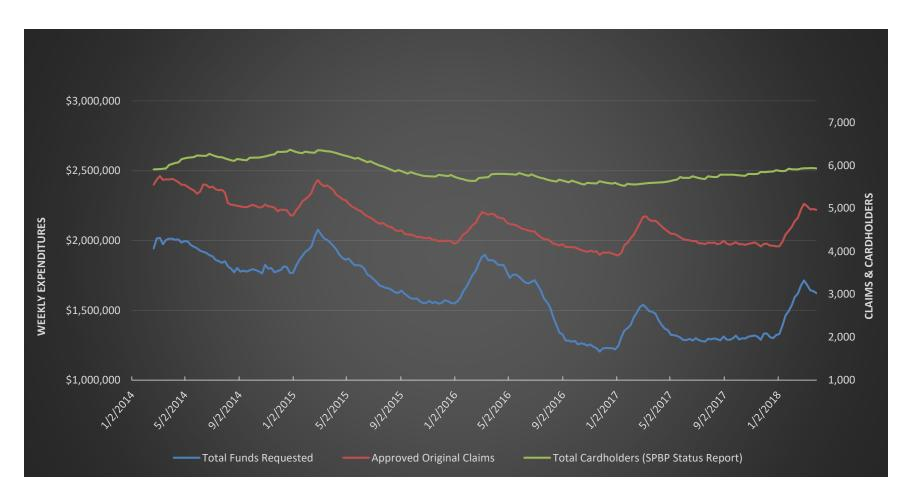




Top 20 Drugs (March 2018)



SPBP Weekly Expenditures





Opiates PDMP

	8/1/15 - 7/31/16	1/1/17 - 12/31/17
Enrolled Clients	8,087	7,950
Distinct Clients with 1+ Opioid claim	1,239	
% Enrolled clients with 1+ Opioid claim	15.3%	
Paid Opioid Claims	5,424	2,946
Claims per client with 1+ Opioid claim	4.38	
Average quantity dispensed per Opioid claim	77.6	82.5
Average days supply per Opioid claim	22.02	
Count of new Opioid users*	714	
Clients with drug concurrencies	201	72
Clients with drug concurrencies - Average concurrencies	5.4	
Clients with prescriber concurrencies	135	
Clients with prescriber concurrencies - Average concurrencies	2.1	2.5
Clients with pharmacy concurrencies	83	
Clients with pharmacy concurrencies - Average concurrencies	2.4	



Online Enrollment Demo

- MRx Enroll
- MRx Enroll link 2



Upcoming Projects

 Ongoing work on 2017 ADAP Data Report (ADR) submission



Questions?

c-sehoffma@pa.gov

